

ASX Announcement 9th June 2021

#### Northern Hemisphere Leads the Way – Outlook for Global Travel Industry Recovery

#### Panel Discussion – 8th June 2021

Jayride Group Limited (ASX:JAY) (**"Jayride"** or the **"Company"**) the world leading global travel marketplace for airport transfers today releases the presentation of the company's Northern Hemisphere Travel Recovery Presentation held on 8th June at 9.00am AEST. A video recording of the event is available on Jayride's website.

#### For more information please contact

#### **Rod Bishop**

Managing Director Email: corporate@jayride.com

ASX release authorised by Rod Bishop, Managing Director, Jayride Group Limited.

#### About Jayride Group Limited (ASX:JAY)

Jayride.com is the world's leading publicly listed airport transfers marketplace, where travellers compare and book rides around the world. With Jayride.com, travellers can compare and book with 3,700+ ride service companies, servicing 1,600+ airports in 110+ countries around the world, including the Americas, Europe, Middle East, Africa, Asia and the Pacific.

The Jayride.com platform aggregates ride service companies and distributes them to travellers at Jayride.com; and via travel brand partners including other technology platforms, travel agencies and wholesalers. These travel brands implement Jayride APIs to sell door-to-door ride services that build traveller confidence and defend their core travel business.

Founded in 2012, Jayride.com is headquartered in Sydney, Australia.

For more information, please visit www.jayride.com

Jayride Group Limited (ACN 155 285 528)



## FORWARD OUTLOOK FOR THE TRAVEL RECOVERY IN THE NORTHERN HEMISPHERE

Charuta Fadnis, SVP Research, Phocuswright • Rod Cuthbert, Chair, Jayride • Rod Bishop, Managing Director, Jayride 8th June 2021



The world-leading global airport transfers marketplace

Jayride Group (ASX:JAY) www.jayride.com



## THE STATE OF TRAVEL: SETTING SIGHTS ON RECOVERY

Charuta Fadnis SVP, Research and Product Strategy

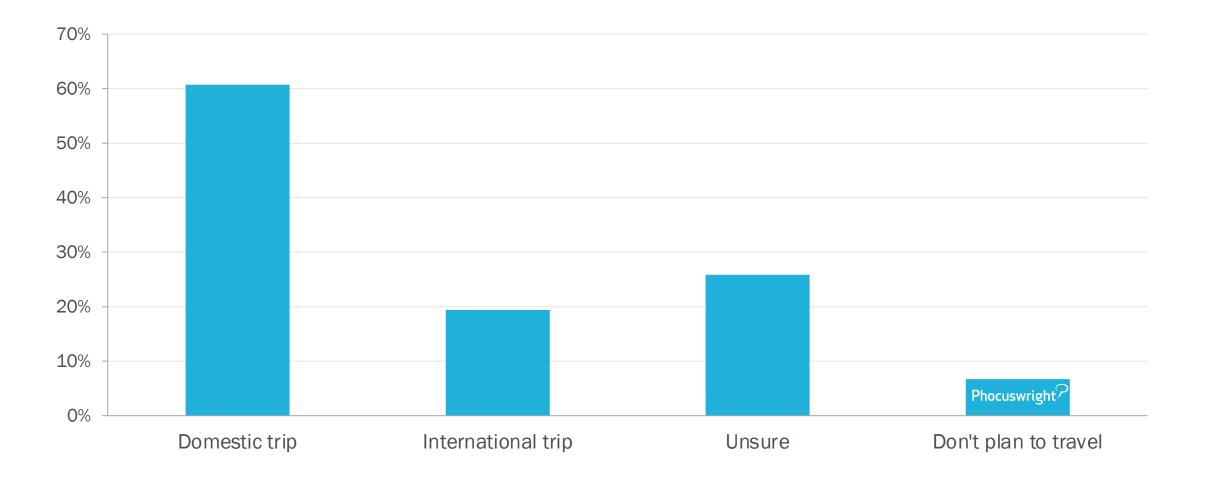
JUNE 2021



### Travel remains central to most people's identities.

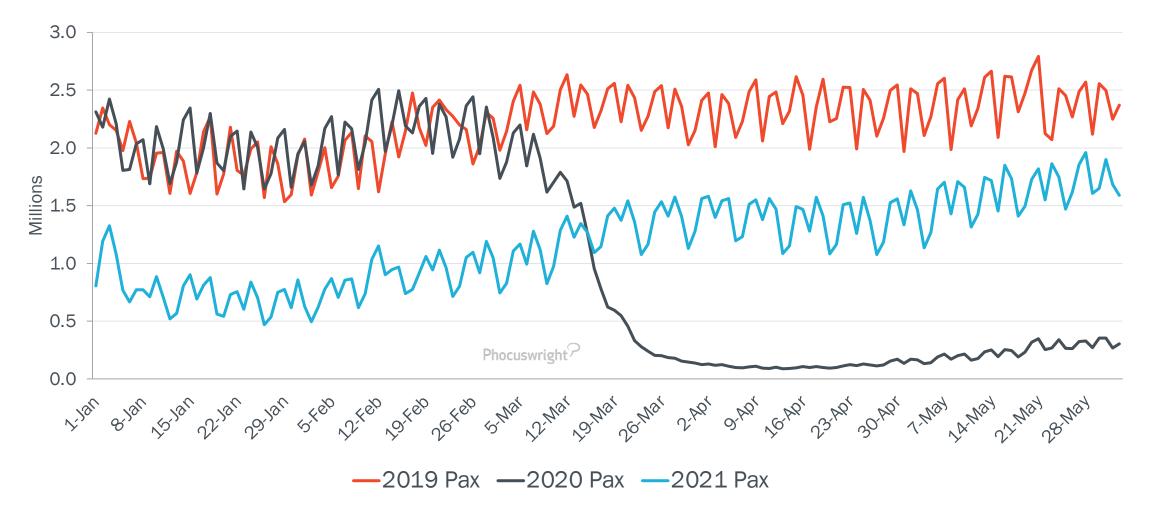


### U.S. Consumers' Likelihood to Travel in 2021

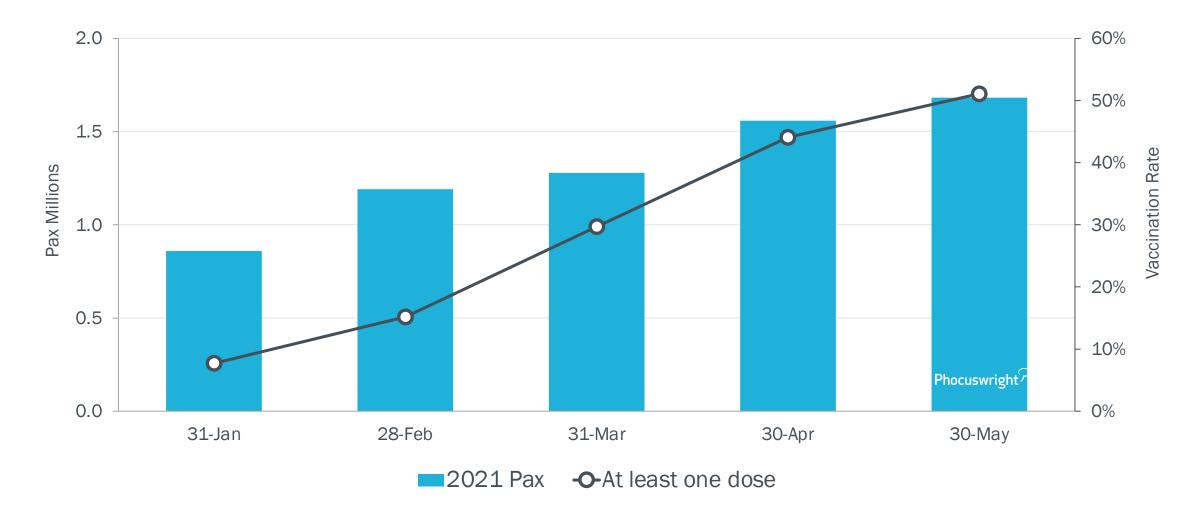


### Passengers Are Returning to the Skies

Daily U.S. Air Passenger Throughput: January-May 2019, 2020 and 2021



#### Strong Correlation Between Vaccination Rates and Air Travel



Note: Passenger numbers are equal to those passing through U.S. airport security checkpoints, same weekday. Vaccination rates are as a % of population.

Delta Air Lines' recovery takes root as domestic travelers return

Travel bookings bounce back as Hilton has best night since pandemic hit, CEO says

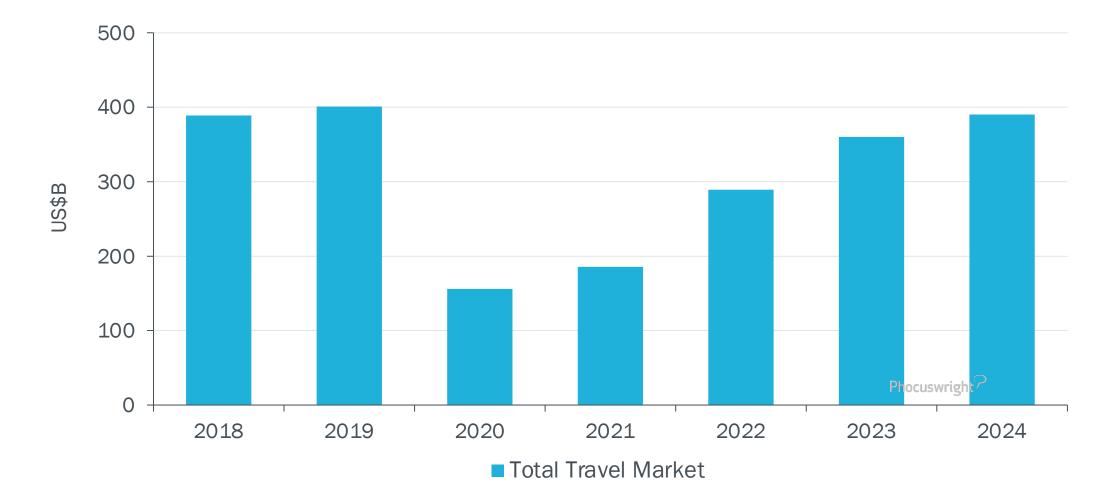
Summer travel expected to surge as Americans take 1st trips since pandemic's start

Rental car rates soar with vehicles in short supply as travel rebounds

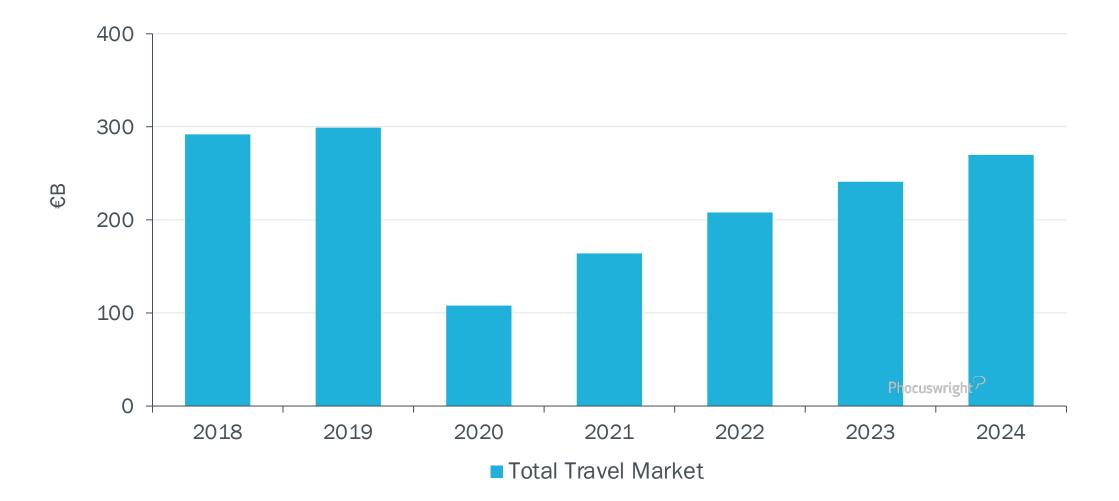
High rental car rates encourage customers to explore other options

Uber's UK rides business roars back to prepandemic levels

#### U.S. Total Travel Market

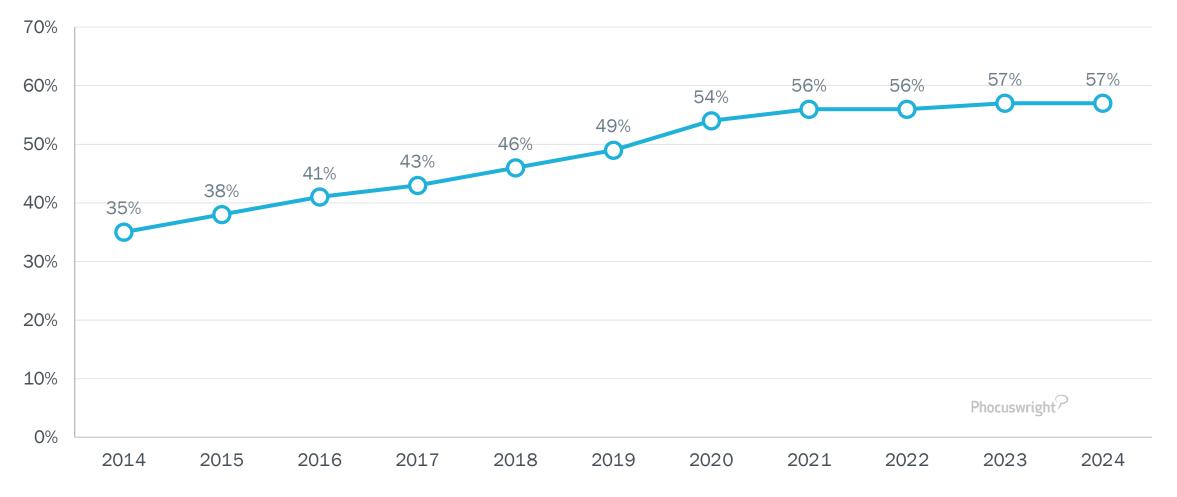


### **Europe Total Travel Market**



### Online Penetration Jumped In 2020

Global Online Penetration, 2014 - 2024



Note: 2020-2024 projected.

11 Source: Phocuswright Inc.



## **THANK YOU!**

#### **Charuta Fadnis**

SVP, Research and Product Strategy cfadnis@phocuswright.com

# **Phocuswright** Powering great decisions.

### RESEARCH

### **EVENTS**

### NEWS

Phocuswright *P* 

Phocuswright? Open Access

Phocal Point ${\cal P}$ 



Phocuswright Europe

PhocuswrightInnovation? BATTLE GROUND

TRAVEL TECH SHOW



## POWERING GREAT DECISIONS.







## 12-MONTHS OF GLOBAL RECOVERY

Passenger Trips Booked per Month

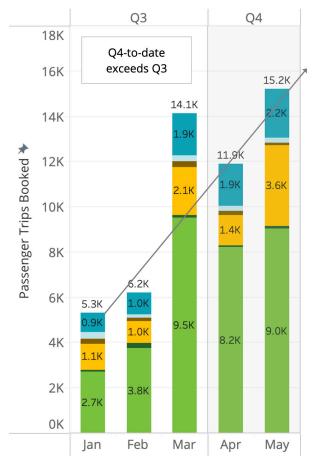




## US AND UK DRIVE GLOBAL RECOVERY

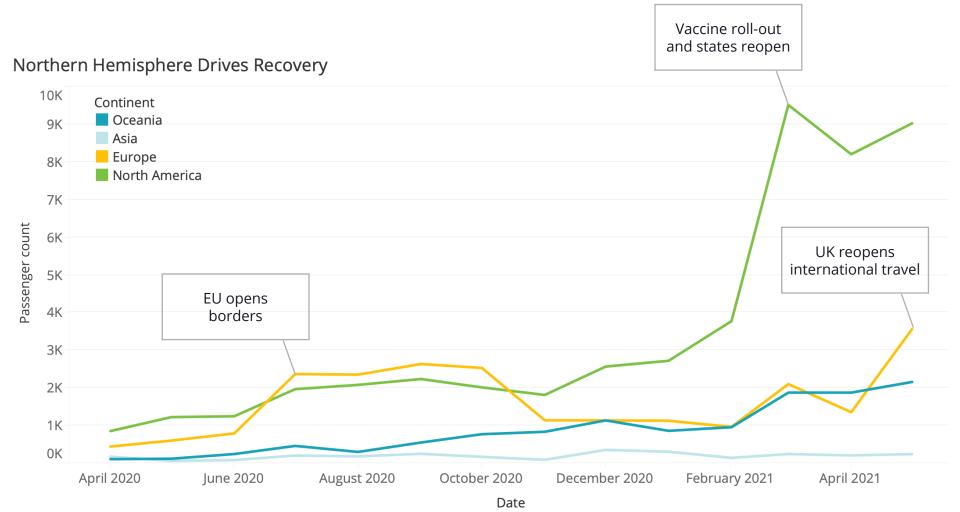
#### Passenger Trips Booked – Quarters FY 2019 FY 2020 FY 2021 Oceania 83% CAGR 160K Asia Africa 140K Europe South America 123K North America Passenger Trips Booked 🔖 120K 112K 108K 104K 100K 92K 85K 21K 80K 13K 21K 15K 16K 17K 60K COVID-19 22K recovery 13K 20K potential 40K 10K 26K 56K 51K 20K 16K 37K 15K 35K 34K 32K 33K 7K 6K 16K 0K Q1 Q2 Q3 Q4 Q1 Q2 Q3 Q4 Q1 Q2 Q3

#### Months (Q3 and Q4-to-date)



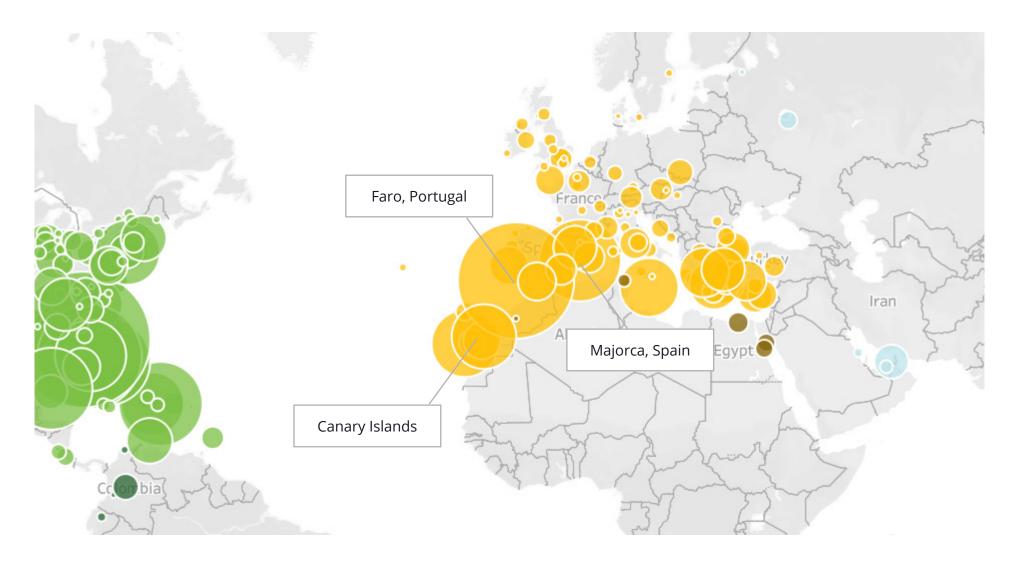


## US AND UK DRIVE Global Recovery



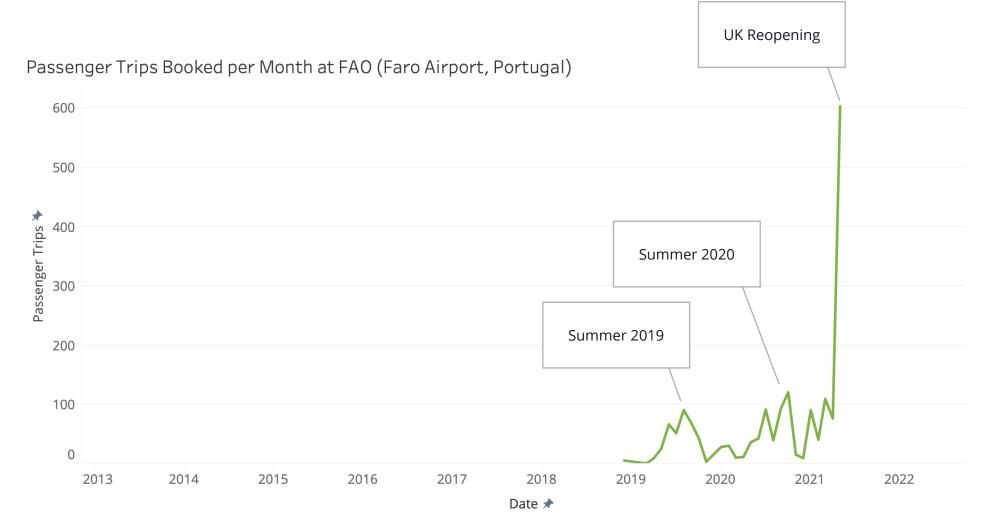


## **REOPENINGS DRIVE IMMEDIATE TRAVEL**





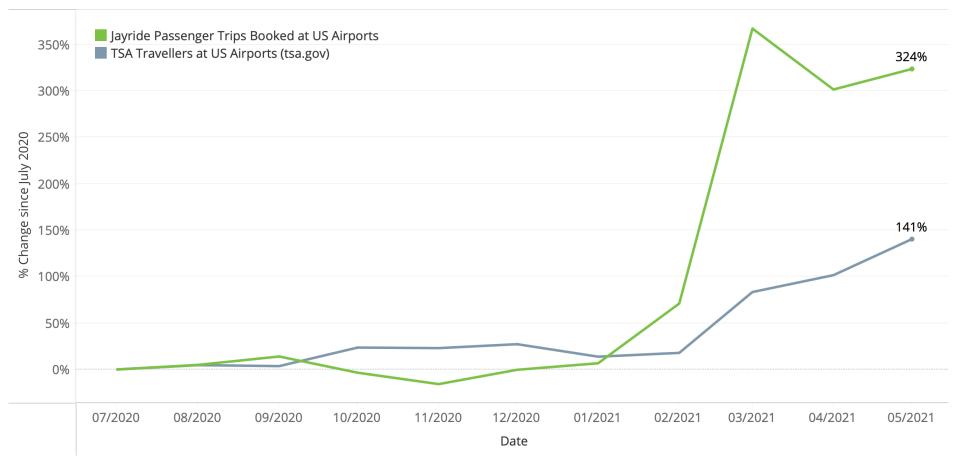
## **REOPENINGS DRIVE IMMEDIATE TRAVEL**





## JAYRIDE OUTPERFORMS THE RECOVERY

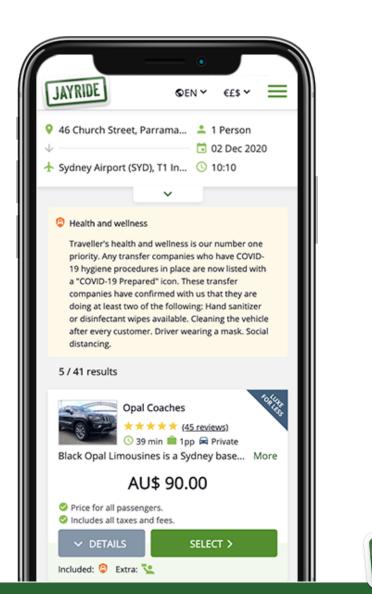
#### Winning US Market Share





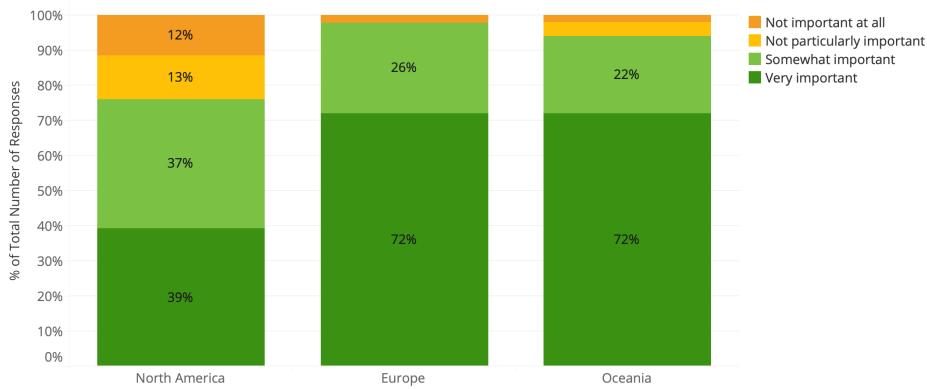
## NEW TRAVELLER BEHAVIOURS

## **Personal space** Cleanliness **Touch-less experience Pre-planned for confidence Trusted online purchase** Flexible refund policy **Real-time updates**



## TRAVELLER NEEDS HAVE CHANGED

To what extent are health and safety issues related to COVID-19 a factor in your travel planning for the coming year?

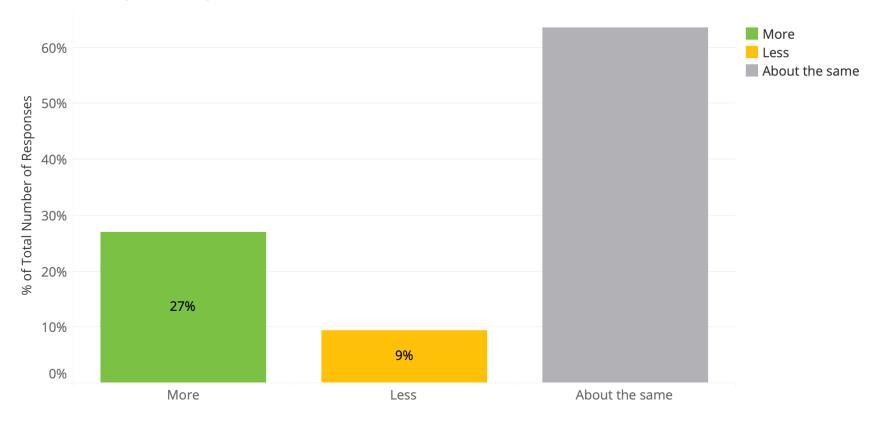


Continent



## TRAVELLER NEEDS HAVE CHANGED

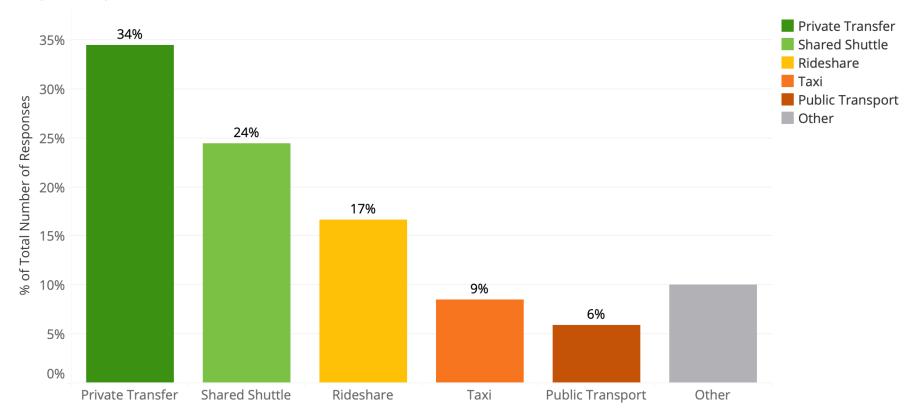
When considering your future travel plans, are you more or less likely to book a private transfer than you were pre-COVID?





## TRAVELLER NEEDS HAVE CHANGED

When planning travel in the coming year, which of the following are you most likely to use for your airport / hotel transfers?







## FOR MORE INFORMATION corporate@jayride.com